#### LINKING SPEAKING AND EXTENSIVE READING

By Joseph Poulshock, Senshu University and Rebecca Babirye, Tokyo Christian University Extensive Reading World Congress Monday, August 7, 2017




# 話せるようになりたい。

- ■We advocate ER.
- But how do students judge their language ability?
- By how well they speak.

Students may even say...

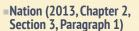
"I don't want to read. I want to speak."




## **Link Reading and Speaking**

- But as we do ER, we can link speaking and reading.
- Help students improve speaking.
- Show how reading supports speaking.
- Reading gives us something to talk about!

"In problem-solving activities, the learners work together in small groups in order to reach agreement. In such activities learners are given a problem to solve and some background information to the problem."





# Story: English or Die

- Ken works at an international company in Japan.
- He must get a score of at least 750 on the TOEIC.
- He has 500. Without a 750, he will lose his job.

### **Solve the Problem**

- Students work in small groups to solve the problem.
- "Suggest, choose, and rank" guide students.
- Produce tangible outcomes in the group work.
- Decide, locate, and arrange are other outcomes.

## Suggest, Choose, Rank

- **■**For example,
- In your group...
- **Suggest** 5 things Ken can do to improve his English.
- **Each group member** <u>chooses</u> a favorite suggestion.
- The group <u>ranks</u> the suggestions from 1-5.1 is best.

### **Problem Solver as Book Teaser**

- We need to recommend books to students.
- We can do this through problem solver activities.
- Let's try it with the story of Pocahontas.

PROBLEM SOLVER-POCAHONTAS



A beautiful young Indian girl, and a brave Englishman. Black eyes, and blue eyes. A friendly smile, a laugh, a look of love... But this is North America in 1607, and love is not easy. The girl is the daughter of King Powhatan, and the Englishman is a white man. And the Indians of Virginia do not want the white men in their beautiful country. This is the famous story of Pocahontas, and her love for the Englishman John Smith.



#### Step 1 – List/Suggest

- •John Smith and Pocahontas are in love.
- •Pocahontas' parents do not like John.
- •What should Pocahontas do?
- •In a group, suggest 5 things Pocahontas can do to solve her problem.




Step 2 - Choose

•Each group member choose your own favorite solution.



Step 3 - Rank

- •As a group rank your suggestions.
- •#1 is best. #2 is second best, etc.
- •Use English to do your ranking!



### Step 4 - Challenge (optional)

- •What do you think really happened?
- Make 1-2 guesses!



#### Step 5 - REPORT

- •Share your ranking with the class.
- •Some members share their choices.



#### Trivia


Where is Pocahontas buried?

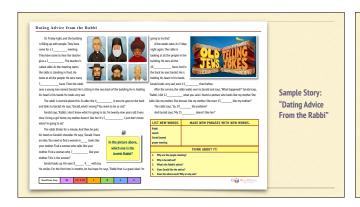


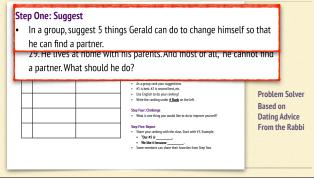


# **Template & Sources**

- 9 slides form a template for making problem-solvers.
- We just need to find problems in stories.
- We can use book teasers, fluency reading activities,
  ER short stories, and intensive reading stories.







### Conclusion

- Problem solvers are easy to create.
- If we have templates, we can make the quickly.
- They help us link reading and speaking.
- They are tried, tested, and work at many levels.
- Reading gives us something to talk about!

# Thank you

- We welcome your suggestions and questions.
- For a copy of this talk and templates,
- Please visit <u>www.ilinguist.net</u>.
- Thank you!